

nmma.org

ECONOMIC SIGNIFICANCE OF RECREATIONAL BOATING IN

WASHINGTON

CONGRESSIONAL DISTRICT 7

Number of Recreational Boats*

16,706

Recreational Boating Industry Businesses

307

Total Jobs

2.690

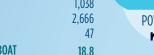
Annual Recreational Boating-Related Spending

\$132.6 MILLION

TOTAL ANNUAL **ECONOMIC IMPACT**

RECREATIONAL BOATS IN WA-7

TOTAL BOATS*	16,706
REGISTERED BOATS	16,706
Power boats	12,955
PWCs	1,038
Sailboats	2,666
Other Boats	47
HOUSEHOLDS PER BOAT	18.8











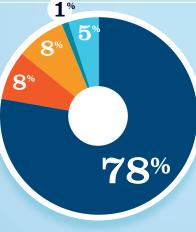


* Total boats are registered boats as reported by states to the USCG.

RECREATIONAL BOATING **CREATES JOBS IN WA-7**

OTAL BOATING JOBS	1,905
Boat Building	89
Motor / Engine Mfgr.	30
Accessory / Supplies Mfgr.	154
Dealers / Wholesalers	149
Boat Services	1.483



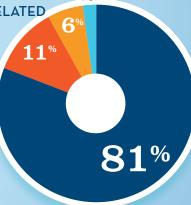


- BOAT BUILDING
- DLRS/WHOLESALERS BOAT SERVICES
- MOTOR/ENG. MFGR. ACC./SUPPLIES MFGR.

RECREATIONAL BOATING-RELATED **BUSINESSES IN WA-7**

TOTAL BUSINESSES	> 307
Boat Building	6
Motor / Engine Mfgr.	2
Accessory / Supplies Mfgr.	18
Dealers / Wholesalers	33
Boat Services	248





2%

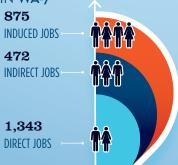
- BOAT BUILDING
- MOTOR/ENG. MFGR. †
- ACC./SUPPLIES MFGR.
- DIRS/WHOLESALERS
- BOAT SERVICES

† 0%

ESTIMATED JOBS IMPACT OF RECREATIONAL BOATING-RELATED SPENDING IN WA-7

EST. TOTAL JOBS	> 2,690
EST. TOTAL LABOR INCOME	\$111.3
Est. Direct Income	\$47.2
Est. Indirect Income	\$25.8
Est. Induced Income	\$38.3





RECREATIONAL BOATING **INDUSTRY SALES IN WA-7**

11 12 00 1111 071220 1111	, , , ,
	MILLIONS
Boat Building	\$23.0
Motor / Engine Mfgr.	\$50.0
Accessory / Supplies Mfgr.	\$25.5
TOTAL MFGR. SALES	> \$98.5
Dealers / Wholesalers	\$71.2
Boat Services	\$421.5
TOTAL RETAIL & SERVICES SALES	> \$492.7

- BOAT BUILDING
- DLRS/WHOLESALERS
- MOTOR/ENG. MFGR. ACC./SUPPLIES MFGR.
- BOAT SERVICES

